## Yarnspirations spark your inspiration!

## CARON

**GUERNSEY TEXTURES KNIT HAT AND SCARF | KNIT** 



### **MATERIALS**

Caron® Simply Soft® Tweeds™ (5 oz/141 g; 250 yds/228 m)

Gray Heather Tweeds (23002)

3 balls (Scarf and Hat)

**Caron® Simply Soft™** (6 oz/170.1 g; 315 yds/288 m)

Dark Sage (39707) or Country Blue (39710) 2 balls (Scarf and Hat)

Scarf: Size U.S. 8 (5 mm) knitting needles or size needed to obtain gauge. Hat: Sizes U.S. 6 (4 mm) and U.S. 7 (4.5 mm) knitting needles or size needed to obtain gauge. Stitch markers.

#### **ABBREVIATIONS:**

**Alt** = Alternate

**Approx** = Approximate(ly)

**Beg** = Begin(ning)

**Cont** = Continue

K = Knit

**K2tog** = Knit next 2 stitches

together

 $\mathbf{P} = \text{Purl}$ 

Pat = Pattern

**Rem** = Remain(ing)

**Rep** = Repeat

**RS** = Right side

**Ssk** = Slip next 2 stitches knitwise one at a time. Pass them back onto left-hand needle, then knit through back loops together.

**St(s)** = Stitch(es)

**Tog** = Together

**WS** = Wrong side

## KNIT | SKILL LEVEL: EASY

#### **SIZES**

**Hat:** One size to fit average Adult. **Scarf:** Approx 9" by 74" [23 x 188 cm].

#### **GAUGE**

Hat

**Scarf:** 18 sts and 24 rows = 4" [10 cm] in stocking st.

**Hat:** 19 sts and 25 rows = 4'' [10 cm] in stocking st with larger needles.

## Change to larger needles.

1st row: (RS). P2. K1. \*P2. K2. P3. K2. P2. K1. Rep from \* to last 3 sts. P2.

Rep last 2 rows (K2. P2) ribbing

until work from beg measures 4"

[10 cm], ending on a 2nd row. Place markers at each end 2" [5 cm]

from cast on edge.

K1.

2nd row: P1. K2. \*P1. K2. P2. K3. P2. K2. Rep from \* to last 3 sts. P1. K2.

3rd row: P1. K2. \*K1. P2. K2. P1. K2. P2. K2. Rep from \* to last 3 sts. K1.

P2.

4th row: K2. P1. \*P2. K2. P2. K1. P2. K2. P1. Rep from \* to last 3 sts. P2. K1.

**2nd row:** P1. \*K2. P2. Rep from \* to

With smaller needles cast on 102 sts.

1st row: (RS). K1. \*K2. P2. Rep from

last st. P1.

\* to last st. K1.

**INSTRUCTIONS** 

## Yarnspirations spark your inspiration!

## **CARON** GUERNSY TEXTURES KNIT HAT AND SCARF | KNIT

**5th row:** K2. P1. \*K2. P2. K3. P2. K2. P1. Rep from \* to last 3 sts. K2. P1. **6th row:** K1. P2. \*K1. P2. K2. P3. K2. P2. Rep from \* to last 3 sts. K1. P2. **7th row:** K1. P2. \*P1. K2. P2. K1. P2. K2. P2. Rep from \* to last 3 sts. P1. K2. P2. Rep from \* to last 3 sts. P1. K2.

**8th row:** K2. P1. \*K2. P2. K2. P1. K2. P2. K1. Rep from \* to last 3 sts. K2. P1.

Rep last 8 rows for Chevron Pat once more.

Knit 7 rows (garter st). **Next row:** (WS). Purl.

**1st row:** (RS). P1. \*(K1. P3) twice. K1. P1. Rep from \* to last st. K1. **2nd row:** P1. \*K1. (P1. K3) twice. P1. Rep from \* to last st. K1.

**3rd and 4th rows:** As 1st and 2nd rows.

**5th row:** P1. \*P3. K1. P1. K1. P3. K1. Rep from \* to last st. P1.

**6th row:** K1. \*P1. K3. P1. K1. P1. K3. Rep from \* to last st. P1.

**7th and 8th rows:** As 5th and 6th rows.

**Shape top: Next row:** (RS). K1. \*K2tog. K8. Rep from \* to last st. K1. 92 sts.

Knit 3 rows (garter st).

**Next row:** (RS). K1. \*K2tog. K7. Rep from \* to last st. K1. 82 sts. Knit 2 rows (garter st).

Next row: (WS). Purl.

Proceed in stocking st as follows:

**1st row:** (RS). K1. \*K2tog. K6. Rep from \* to last st. K1. 72 sts.

**2nd and alt rows:** Purl.

**3rd row:** K1. \*K2tog. K5. Rep from \* to last st. K1. 62 sts.

**5th row:** K1. \*K2tog. K4. Rep from \* to last st. K1. 52 sts.

**7th row:** K1. \*K2tog. K3. Rep from \* to last st. K1. 42 sts.

**9th row:** K1. \*K2tog. K2. Rep from \* to last st. K1. 32 sts.

**11th row:** K1. \*K2tog. K1. Rep from \* to last st. K1. 22 sts.

**13th row:** K1. \*K2tog. Rep from \* to last st. K1. 12 sts.

Break yarn leaving a long end. Draw end tightly through rem sts and fasten securely. Sew center back seam, reversing seam at markers for cuff turnback.

#### Scarf

**Note:** See charts for Scarf on page 3.

With U.S. 8 (5 mm) needles, cast on 41 sts.

**1st row**: (RS). K2. \*P1. K3. Rep from \* to last 3 sts. P1. K2.

**2nd row**: K1. \*K3. P1. Rep from \* to last 4 sts. K4.

Rep last 2 rows for Moss Rib Pat 8 times more (18 rows total). Knit 7 rows (garter st).

**Next row:** (WS). K2. Purl to last 2 sts. K2.

\*\*1st row: (RS). (K2. P2) twice. K1. P2. K2. \*P3. K2. P2. K1. P2. K2. Rep from \* to last 4 sts. P2. K2.

**2nd row:** K4. P2. K2. P1. K2. P2. \*K3. P2. K2. P1. K2. P2. Rep from \* to last 4 sts. K4.

**3rd row:** K2. P1. \*K2. P2. K3. P2. K2. P1. Rep from \* to last 2 sts. K2. **4th row:** K3. \*P2. K2. P3. K2. P2. K1. Rep from \* to last 2 sts. K2.

**5th row:** As 2nd row.

**6th row:** (K2. P2) twice. K1. P2. K2. \*P3. K2. P2. K1. P2. K2. Rep from \* to last 4 sts. P2. K2.

**7th row:** As 4th row. **8th row:** As 3rd row.\*\*

Rep last 8 rows for Chevron Pat 4 times more (40 rows total).

Knit 7 rows (garter st).

**Next row:** (WS). K2. Purl to last 2 sts. K2.

\*\*\***1st row:** (RS). K2. P3. \*K1. P3. K1. P1. K1. P3. Rep from \* to last 6 sts. K1. P3. K2.

**2nd row:** K5. \*P1. K3. P1. K1. P1. K3. Rep from \* to last 6 sts. P1. K5. **3rd and 4th rows:** As 1st and 2nd rows.

**5th row:** K2. P2. \*K1. P1. K1. P3. K1. P3. Rep from \* to last 7 sts. K1. P1. K1. P2. K2.

**6th row:** K4. \*P1. K1. P1. K3. P1. K3. Rep from \* to last 7 sts. P1. K1. P1. K4.

**7th and 8th rows:** As 5th and 6th rows.

Rep last 8 rows for Mosaic Pat 3 times more (24 rows in total).\*\*\*
Knit 7 rows (garter st).

**Next row:** (WS). K2. Purl to last 2 sts. K2.

Work from \*\* to \*\*.

Rep last 8 rows for Chevron Pat until Scarf measures approx 56" [142 cm], ending on an 8th row of pat.

Knit 7 rows (garter st).

**Next row:** (WS). K2. Purl to last 2 sts. K2.

# ¿arnspirations spark your inspiration!

## **CARON** GUERNSEY TEXTURES KNIT HAT AND SCARF | KNIT

Work from \*\*\* to \*\*\*. Knit 7 rows (garter st).

Next row: (WS). K2. Purl to last

2 sts. K2.

Work from \*\* to \*\*.

Rep last 8 rows for Chevron Pat
4 times more (40 rows total).

Knit 7 rows (garter st).

Next row: (WS). K2. Purl to last

2 sts. K2.

**1st row**: (RS). K2. \*P1. K3. Rep from \* to last 3 sts. P1. K2.


2nd row: K1. \*K3. P1. Rep from

\* to last 4 sts. K4.

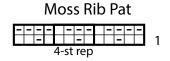
Rep last 2 rows for Moss Rib Pat 8 times more (18 rows total).

Cast off.

### **Scarf Charts**




nevron Pat











Mosaic Pat

Key

 $\square$  = Knit on RS rows. Purl on WS rows.

 $\Box$  = Purl on RS rows. Knit on WS rows.